

FORGET HUMIDITY FOR EVER!



EU STANDARDS

The equipments complies to all of the applicable EU directives and regulations.



MADE IN EUROPE

All components made exclusively by European manufacturers.



VAST EXPERIENCE

Practical experience in the desiccant dehumidification more than 15 years.



TECHNICAL DATASHEET

Desiccant dehumidifier MDC 10 000 DD

GENERAL INFORMATION

Desiccant dehumidifier MDC 10 000 DD designed for general purposes – room air dehumidification and process drying. The compact construction allows extended periods of operation with a minimum of maintenance. Especially suitable for low temperature

and low humidity operation. Unit includes desiccant rotor, ECfans, reactivation heater, pocket filters and controls. Panels insulated with 40 mm rock wool insulation.

In addition to above mentioned application, desiccant dehumidifiers are irreplaceable in:



Protecting against window condensation and glass ceiling in the administrative as well as residential buildings.



Improving the quality of the finishing works during apartment repairs due to drying without thermal movements in the covering products used for walls, floor and ceiling.



Elimination of the effects of the floods, drying new buildings.



Increasing the shelf life of hygroscopic materials: medicines, detergents, building materials and other bulk materials.



Maintaining a low level of humidity during the production of food items as well as products made of wood, rubber and plastic, during the manufacture of furs.



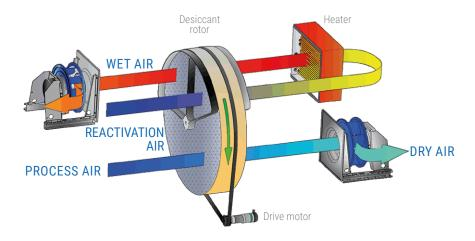
Maintaining the marketable condition of clothing and packaging items.



Reducing the growth of bacteria, etc.

METHOD OF OPERATION

A desiccant dehumidifier removes water from a flow of the air that passes through it. The heart of this process is an adsorption rotor coated with a special substance that absorbs the water molecules that make up the moisture in the passing air (Process air). When saturated, the rotor is rotated over to a regeneration zone, where it is dried with heated air (Reactivation air). The warm, humid regeneration air is led away out of the unit (Wet air) and the rotor is once again ready to absorb water molecules.



CONSTRUCTIONAL FEATURES

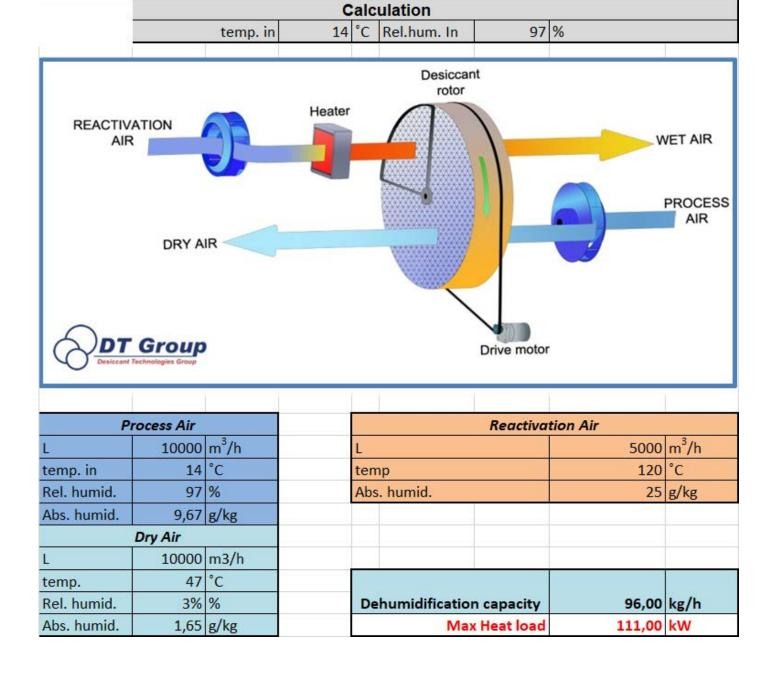
- The casing is completely hermetic and panels are made of 1,0mm AluZinc sheet metal with isolation of 40mm (rock wool); it has high resistance to atmospheric corrosion. Powder painted panels (outside only); rigid frame made of 1,5mm AluZinc sheet metal (powder painted completely) to achieve rigidity;
- · Compact design and low weight of the unit;
- High performance at low temperatures and low relative humidity in a room;
- Optional humidistat is available as an accessory;
- Microprocessor based control (optional);
- Tubular electric heating elements for regeneration (standard unit) as well as on request with water, steam or gas heating coil (customized unit);
- Easy access to the internal components of the dehumidifier for the maintenance;
- EC-fans:
- Pocket filters G4 to F9 on request;
- High efficiency of the washable silica gel rotor;
- All components made exclusively by European manufacturers.

TECHNICAL DATA

Process air					
Rated airflow	10000 m³/h				
Available static pressure	300 Pa				
Reactivation air					
Rated airflow	<u>5000</u> m³/h				
Available static pressure	250 Pa				
Power supply (steam/water/gas reactivation)					
(3x400V, 50 Hz)	12 kW				
Current	18 A				

Miscellaneous data	
Dehumidification capacity (at 20 °C, 60%RH)	95 kg/h
Weight	1400 kg
Operating temperature	-30/+40°C
Max noise level without ductworks	73 dBA
Air filter (pocket)	G4÷F7
IEC protective class	IP55
Insulation	40 mm

CALCULATION



REACTIVATION HEATER

EXTERNAL FLUID: Air Ambient pressure	mmHg	760						
Capacity	kW	172.41						
Gas quantity	Sm³/h	5000			4.00			
Air treated weight	kg/h	6021	Sensible heat factor		1.00			
Inlet temperature	°C	20.00	Condensed water	kg/h	0.00			
Relative humidity	%	90.00	Actual velocity	m/s	3.03			
Outlet temperature	°C	119.18	Pressure drop	Pa	124			
Outlet relative humidity	%	1.09						
INTERNAL FLUID: Steam								
Condensing pressure	bar(a)	5.00	Condensing temperature	°C	151.43			
Superheating	°C	0.00	Subcooling	°C	0.00			
Liquid weight	kg/h	251	Outlet temperature	°C	151.41			
Pressure drop	bar	0.00	Pressure drop	°C	0.01			
Vapour velocity inside tubes	m/s	2.95	·					
N°·1 Coil Inox304-Al-Inox304 P40VAP 3R-18T-650A-2.0pa 54C 3" 2 1/2"								
TECHNICAL FEATURES	CHNICAL FEATURES ACCESSORIES							
Tubes Inox304 16.45 x 1.00 mm	Weight		71 Kg					
Fins AI 0.40 mm	Internal vo	lume	15 dm3					
Frame Inox304 2.00 / 2.00 mm	Total exch	ange surfac	ce 42.25 m2					

Class I

25.0 bar

PED 2014/68/UE Cat.

Maximum allowable pres

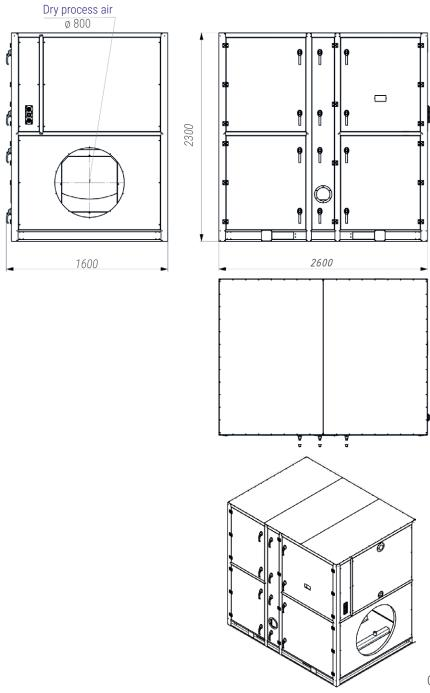
Min/Max allowable tem -20/250 °C

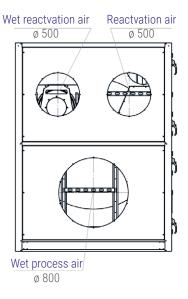
Standard calculation tolerance - Counterflow

EN 10226-2

Manifolds materia Inox304

Threads type

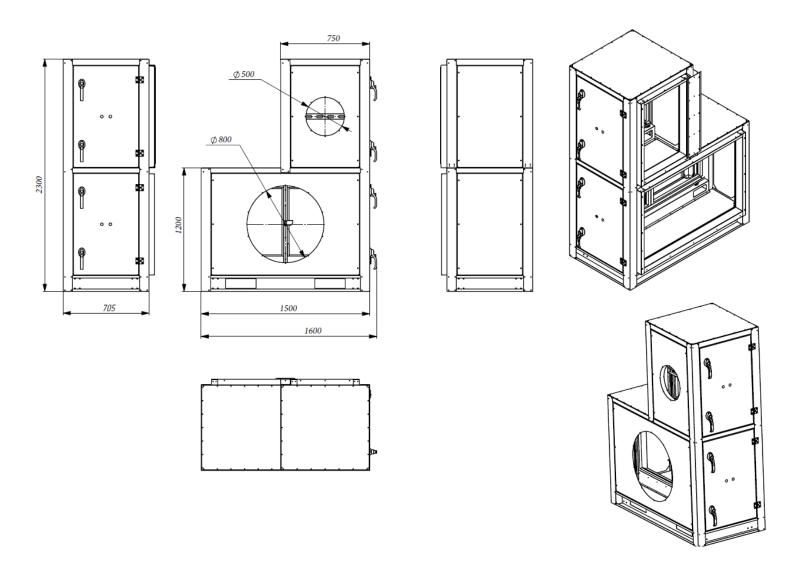




Changes are possible without notice.



UAB DESICCANT TECHNOLOGIES GROUP



Changes are possible without notice.



UAB DESICCANT TECHNOLOGIES GROUP

E-mail: destech@destech.eu Ph.: +370 610 65665 www.destech.eu